

Beautiful. Practical. Antibacterial



Design to inspire

The dream kitchen needs to have the perfect ingredients. The right worktops can provide the finishing touch, or even be the focus for the overall design. Take a look at our range of stunning on-trend finishes, built on decades of product research and understanding. These worktops look sensational, plus you can be confident of an exceptional performance in the kitchen, utilising technically brilliant and durable construction. We control all aspects of production from sourcing sustainable materials to manufacturing in our own UK factory. That's the winning recipe; outstanding and inspirational decors combined with a solid structure at a reasonable price.

Cover: K368 PH Grey Atlantic Marble Left: K370 SM Noir Deluxe Right: K366 FP Fossil Evoke Oak

CONTENTS

Introduction	1
Features	4
Stone	8
Concrete and Steel	16
Woodgrain	22
Summmary	28
Textures	29
Profiles	30
Maintenance	32
Environment	32



Inspiration for every taste

From the warm welcome of classic woodgrains As you would expect from Kronodesign, good to a cool, contemporary stone or metallic, these worktops provide an eye-catching feature to any kitchen concept. We have a fabulous range of designer decors, including the latest character Endgrain Oak woodgrain, beautiful marble effects and ultra chic concretes. Developed from our ongoing design journey, taking influences from around the globe, talking to designers and checking out the latest design exhibitions, you can be sure to find inspiration in our worktops that can lead to a whole new direction.

looks are just for starters, our high pressure laminate worktops set the benchmark for durable, high quality construction. Made in the UK from the latest technology high pressure laminate, they are robustly water, heat and abrasion resistant, and built to last with a sealed back edge, and either a laminate wraparound or a high quality bonded ABS front edge. All worktops also have a sealed under edge to prevent the penetration of moisture and steam.

Utilising our own high quality environmentally friendly Particleboard at the core, we are reassuringly green too.



K371 PH White Valley Granitee

Right: **K369** PH Cloud Nebula K217 GM White Andromeda **K370** SM Noir Deluxe K352 PH Iron Flow **K366** FP Fossil Evoke Oak





Beautifully designed with antibacterial surfaces

All our worktops are inherently hygienic because of their built-in antibacterial properties. They have been tested in accordance with the internationally recognised ISO 22196:2011. This standard evaluates the antibacterial activity and measures the reduction in bacteria over a 24 hour period, as well as the the effectiveness of the antibacterial properties on the surface. The antibacterial protection on the surface of our worktops delays the growth of up to 99.9% of the most frequent bacteria, such as Streptococcus Faecalis & Escherichia Coli. This makes them especially suitable for use in the home as well as shops, restaurants, etc.

This latest worktop collection also looks great with a level of quality that you can feel. Not just the beautiful textures but a reassuring solidity that appeals to all the senses. We manufacture the core product as well as the surface at our state-of-the-art UK production facility, so we can keep total control of the standard of construction. We maintain certification to the Furniture Industry Research Association (FIRA) Gold Worktop Technical specification FPG S008 and hold British Standard Certification BS EN438-1: 2005.


Durability, solidity, beauty and safety combine to set the benchmark for high quality construction that underpins the integrity of all our worktops, and gives a standard of finish you can depend on. Our post-formed worktops are produced with a special HDF strip, which strengthens the front edge of the worktop. This technical innovation enhances the quality of the profile and increases the impact resistance of the board. A special silicone strip is placed underneath the profiled edge along the entire worktop length, forming a drip barrier and protecting it against water ingress.




FEATURES

4

HEAT RESISTANT





HDF Strip

Right: K369 PH Cloud Nebula



Kronodesign® Worktop Collect

in the second

的是

A bold new generation of decors

Too perfect is just a little bit bland and boring isn't it. What really catches the eye are the small details; the knots and splits in a piece of character oak, the unexpected faults in a swirling marble. The little marks that give a decor a connection to reality, a step away from the uniformity of mass production. So take a closer look at some of our bold new decors, the raw beauty of Coast Evoke Oak or the naturally chaotic patterns in Cloud Nebula. Or if a little bling is more your thing check out the beautifully reflective metallic flecks in the Andromedas. Whatever your preference the attraction is in the detail.

K366 FP Fossil Evoke Oak

Stone. Contemporary yet ageless

Have the luxurious look of stone without the hefty weight and costs. From the drama and glamour of granite to the beauty and expressive character of marble, there are a range of shades and tones to suit any scheme. Add a choice of realistic textures and you're in touch with a superb selection of the modern or the classic.


> Below left: K371 PH White Valley Granite


> Below: K368 PH Grey Atlantic Marble

Right: K372 GM Grey Andromeda









Left: K369 PH Cloud Nebula

Above right: K370 SM Noir Deluxe

Right: K368 PH Grey Atlantic Marble



Stone





K023 SU; SQ Venato



K095 SU Light Terrazzo Marble



K209 RS Crema Limestone

NEW Glitter Matt Texture




K369 PH Cloud Nebula



K103 SL Light Lunar Stone



K208 RS Calcareo



K093 SL Grey Emperador Marble

NEW



K367 PH Cream Navona

K371 PH White Valley Granite

K024 SU Beige Pietra Marble

K368 PH Grey Atlantic Marble

Stone







K026 SU Grey Pietra Marble



K203 PE Anthracite Granite



K025 SU Brown Pietra Marble



K372 GM Grey Andromeda



K102 SU Dark Terrazzo Marble



K213 RS Dark Tivoli



K104 SL Dark Lunar Stone




K094 SL Riven Slate





K370 SM Noir Deluxe



K211 PE Black Porphyry



K210 CR Black Flint




K218 GG;GM Black Andromeda

A new industrial revolution built on concrete and steel

The re-imagining of industrial city centres has led to a design trend all of its own. Now you can have the look without the hassle, and take the style statement of concrete or steel worktops to your kitchen. Unique shades and textures create tasteful yet practical versions of this modern classic to transform any space.

> Below Left: K200 RS Light Grey Concrete Below: K205 RS Black Concrete

Right: K349 PH Silk Flow









Left: K352 PH Iron Flow


Above right: K201 RS Dark Grey Concrete


Right: K200 RS Light Grey Concrete





Concrete & Steel





Bring the warmth of wood to your kitchen

Woodgrains are an ongoing favourite for a number of reasons; their character, warmth and colour bring a reassuringly practical dimension to the kitchen. Woodgrains can be more than traditional, intriguing endgrains and block woods give a new twist, as do the on-trend grey tones. It's wood, but with the wow factor.

> Left: K366 FP Fossil Evoke Oak


> Below: K105 FP Raw Endgrain Oak

Right: K365 FP Coast Evoke Oak









Left: K365 FP Coast Evoke Oak

Top right: K029 SU Linen Block Wood

Right: K366 FP Fossil Evoke Oak



epil

-



Woodgrains







K013 SU Sand Artisan Beech





K091 FP Light Porterhouse Oak



K107 FP Elegance Endgrain Oak





K365 FP Coast Evoke Oak



K206 PE Porterhouse Walnut

Technical details and print errors are subject to change. Images are for reference only, for a more accurate representation, please request a product sample from kronospan-express.com.



K092 FP Dark Porterhouse Oak



K002 FP Grey Craft Oak





K016 SU Carbon Marine Wood



K029 SU Linen Block Wood

K105 FP Raw Endgrain Oak

K030 SU Java Block Wood



Summary

0859 F 4298 4 4299 4 4299 4 5527 F 8685 F K002 F K013 5 K013 5 K023 5 K023 5 K024 5 K025 5 K026 5 K027 5 K028 5 K029 5 K030 5 K091 F K092 F K093 5 K102 5 K103 5 K104 5 K105 F K107 F K200 F K201 F K202 F K203 F K203 F K203 F K203 F K203 F	Texture PE UE FP FP SU SU SU SU SU SU SU	Platinum Light Atelier Dark Atelier Stone Oak Snow White Grey Craft Oak Gold Craft Oak Sand Artisan Beech	Format (mm) Thickness (mm) Profile Radius (mm)	ABS Square Edge 4100 x 600 38 1.5	Post-formed 4100 x 600 38 3 •	ABS Squ 4100 x 650 38 1.5	are Edge 4100 x 900 38 15	Post-fo 4100 x 650 38	4100 x 900 38	4100 x 100 20
0859 F 4298 L 4299 L 5527 F 8685 F K002 F K013 S K013 S K023 S K024 S K025 S K026 S K027 S K030 S K030 S K091 F K103 S K104 S K105 F K103 S K201 F K203 F K203 F K203 F	PE UE FP RS FP FP SU SU SU SQ	Platinum Light Atelier Dark Atelier Stone Oak Snow White Grey Craft Oak Gold Craft Oak Sand Artisan Beech	Thickness (mm)	38	38 3 •	38	38	38	38	
D859 F 4298 4299 4299 4299 4299 4299 5527 F 8685 F K002 F K013 S K023 S K023 S K024 S K025 S K026 S K027 S K028 S K029 S K020 F K028 S K029 S K029 S K030 S K092 F K093 S K102 S K103 S K103 S K104 S K205 F K200 F K201 F K202 F K203 F K203 F K200 F <	PE UE FP RS FP FP SU SU SU SQ	Platinum Light Atelier Dark Atelier Stone Oak Snow White Grey Craft Oak Gold Craft Oak Sand Artisan Beech			3					20
NB59 F A298 I A4298 I A4299 I S527 F B685 F K002 F K013 S K023 S K024 S K025 S K026 S K027 S K030 S K030 S K030 S K030 S K102 F K103 S K104 S K205 F K203 F K203 F	PE UE FP RS FP FP SU SU SU SQ	Platinum Light Atelier Dark Atelier Stone Oak Snow White Grey Craft Oak Gold Craft Oak Sand Artisan Beech	Profile Radius (mm)	1.5 	•	1.5	15		3	-
4298 4298 4298 4299 4299 4299 5527 F 5685 F 6685 F 6002 F 6003 F 6003 F 6003 F 6003 F 6022 F 6023 F 6024 F 6025 F 6026 F 6027 F 6030 F 6031 F 6032 F 6033 F 6030 F 6031 F 6032 F 6033 F 6034 F 6035 F <	UE FP RS FP FP SU SU SU SU	Light Atelier Dark Atelier Stone Oak Snow White Grey Craft Oak Gold Craft Oak Sand Artisan Beech				1.5	1.5	3		
4299 I 5527 I 5527 I 8685 I K002 I K013 S K013 S K023 S K024 S K025 S K026 S K027 S K028 S K029 S K029 S K030 S K091 I K092 I K093 S K093 S K094 S K103 S K201 I K202 I K203 I K203 I K203 I	UE FP RS FP SU SU SU SQ	Dark Atelier Stone Oak Snow White Grey Craft Oak Gold Craft Oak Sand Artisan Beech						•	•	•
5527 F 8685 F 8685 F K002 F K033 S K013 S K023 S K023 S K023 S K024 S K025 S K026 S K027 S K028 S K029 S K030 S K091 F K092 F K093 S K094 S K102 S K103 S K104 S K205 F K206 F K207 F K208 F K201 F K202 F K203 F K203 F K203 F K203 F K203 F	FP RS FP SU SU SU SQ	Stone Oak Snow White Grey Craft Oak Gold Craft Oak Sand Artisan Beech			•			•	•	•
8685 F K002 F K013 S K013 S K013 S K013 S K013 S K023 S K023 S K024 S K025 S K026 S K027 S K028 S K029 S K030 S K091 F K092 F K093 S K102 S K103 S K103 S K104 S K205 F K206 F K207 F K208 F K207 F K208 F K207 F K208 F K209 F K211 F K217 C	RS FP SU SU SU SQ	Snow White Grey Craft Oak Gold Craft Oak Sand Artisan Beech			•			•	•	•
K002 F K003 F K013 S K016 S K023 S K023 S K023 S K023 S K023 S K024 S K025 S K026 S K027 S K028 S K029 S K030 S K091 F K092 F K093 S K102 S K103 S K104 S K205 F K206 F K207 F K208 F K201 F K203 F K204 F K205 F K206 F K207 F K208 F K209 F	FP FP SU SU SU SQ	Grey Craft Oak Gold Craft Oak Sand Artisan Beech			•			•	•	•
K003 K K013 S K016 S K023 S K024 S K025 S K026 S K028 S K029 S K030 S K092 F K093 S K102 S K103 S K103 S K104 S K205 F K206 F K207 F K208 F K207 F K208 F K207 F K208 F K209 F K211 F K217 C	FP SU SU SU SQ	Gold Craft Oak Sand Artisan Beech			•			•	•	•
K013 S K016 S K023 S K024 S K024 S K024 S K024 S K026 S K026 S K027 S K028 S K029 S K030 S K091 F K092 F K093 S K102 S K103 S K103 S K103 S K103 S K103 S K104 S K205 F K206 F K207 F K208 F K207 F K207 F K207 F K207 F K208 F K211 F K217 C	SU SU SU SQ	Sand Artisan Beech			•			•	•	•
K016 S K023 S K023 S K024 S K024 S K024 S K024 S K025 S K026 S K026 S K027 S K028 S K029 S K030 S K091 F K092 F K093 S K103 S K103 S K103 S K103 S K103 S K104 S K201 F K202 F K203 F K204 F K205 F K206 F K207 F K208 F K209 F K211 F K217 C	SU SU SQ				•			•	•	•
K023 S K024 S K024 S K025 S K026 S K026 S K026 S K028 S K029 S K029 S K091 F K093 S K094 S K095 S K102 S K103 S K104 S K105 F K200 F K201 F K202 F K203 F K204 S K205 F K206 F K207 F K208 F K207 F K208 F K207 F K208 F K209 F K211 F K211 F	SU SQ	Carbon Marine Mand			•			•	•	•
K023 S K024 S K025 S K026 S K027 S K028 S K029 S K029 S K091 F K093 S K094 S K095 S K102 S K103 S K104 S K200 F K201 F K202 F K203 F K204 F K205 F K206 F K207 F K208 F K211 F K211 F	SQ	Carbon Marine Wood			•			•	•	•
K024 S K025 S K026 S K027 S K028 S K029 S K029 S K029 S K091 F K092 F K093 S K094 S K102 S K103 S K103 S K104 S K105 F K200 F K202 F K203 F K204 S K205 F K206 F K207 F K208 F K207 F K208 F K207 F K208 F K211 F K217 C K218 C		Venato			•			•	•	•
K025 S K026 S K027 S K028 S K029 S K029 S K091 F K092 F K093 S K094 S K102 S K102 S K103 S K102 S K103 S K104 S K105 F K200 F K201 F K202 F K203 F K203 F K204 F K205 F K206 F K207 F K208 F K207 F K208 F K211 F K217 C K218 C	SU	Venato			•			•	•	•
K026 S K027 S K028 S K029 S K029 S K029 S K091 F K092 F K093 S K094 S K102 S K102 S K103 S K103 S K104 S K105 F K200 F K202 F K203 F K203 F K204 F K205 F K206 F K207 F K208 F K208 F K211 F K217 C K218 C		Beige Pietra Marble			•			•	•	•
K027 S K028 S K029 S K029 S K030 S K091 F K092 F K093 S K094 S K102 S K103 S K104 S K200 F K202 F K203 F K204 F K205 F K206 F K207 F K208 F K209 F K211 F K217 C K218 C	SU	Brown Pietra Marble			•			•	•	•
K028 S K029 S K030 S K091 F K091 F K093 S K094 S K102 S K103 S K104 S K200 F K202 F K203 F K204 F K205 F K206 F K207 F K208 F K211 F K217 C K218 C	SU	Grey Pietra Marble			•			•	•	•
K028 S K029 S K030 S K091 F K092 F K093 S K094 S K102 S K102 S K103 S K104 S K200 F K202 F K203 F K206 F K207 F K208 F K210 G K211 F K217 G K218 G	SU	Formed Wood			•			•	•	•
K029 S K030 S K030 S K091 F K092 F K093 S K094 S K102 S K103 S K104 S K200 F K203 F K206 F K207 F K208 F K209 F K211 F K217 C K218 C	SU	Portland			•			•	•	•
K030 S K091 F K092 F K093 S K094 S K102 S K103 S K104 S K105 F K200 F K203 F K206 F K207 F K208 F K208 F K210 G K211 F K217 G K218 G	SU	Linen Block Wood			•			•	•	•
K091 F K092 F K093 S K094 S K102 S K103 S K103 S K103 S K103 S K103 S K104 S K105 F K107 F K200 F K202 F K203 F K204 F K205 F K206 F K207 F K208 F K209 F K208 F K210 G K211 F K213 F K217 G K218 G	SU	Java Block Wood			•			•	•	•
K092 F K093 S K094 S K095 S K102 S K103 S K103 S K103 S K104 S K105 F K107 F K200 F K202 F K203 F K206 F K207 F K208 F K209 F K208 F K209 F K208 F K209 F K210 G K211 F K217 G K218 G	FP	Light Porterhouse Oak			•			•	•	•
K093 S K094 S K095 S K102 S K103 S K104 S K105 F K107 F K200 F K201 F K202 F K203 F K206 F K207 F K208 F K209 F K208 F K210 G K211 F K211 F K217 G K218 G	FP	Dark Porterhouse Oak			•			•	•	•
K094 S K095 S K102 S K102 S K103 S K104 S K105 F K107 F K200 F K201 F K202 F K203 F K206 F K207 F K208 F K209 F K208 F K201 F K203 F K206 F K207 F K208 F K209 F K211 F K211 F K217 C K218 C	SL	Grey Emperador Marble		•		•	•			•
K095 S K102 S K103 S K104 S K105 F K107 F K200 F K201 F K202 F K203 F K206 F K207 F K208 F K209 F K203 F K206 F K207 F K208 F K209 F K211 F K213 F K217 C K218 C	SL	Riven Slate				•	•			
K102 S K103 S K104 S K105 F K107 F K200 F K201 F K202 F K203 F K210 C K211 F K217 C K218 C						•	· · · · · · · · · · · · · · · · · · ·			•
K103 S K104 S K105 F K107 F K200 F K201 F K202 F K203 F K205 F K206 F K207 F K208 F K209 F K210 K K211 F K217 K K218 K	SU	Light Terrazzo Marble			•			•	•	•
K104 S K105 F K107 F K107 F K200 F K201 F K202 F K203 F K210 C K211 F K217 C K218 C	SU	Dark Terrazzo Marble			•			•	•	•
K105 F K107 F K200 F K201 F K202 F K203 F K203 F K203 F K203 F K203 F K206 F K207 F K208 F K209 F K210 C K211 F K213 F K217 C K218 C	SL	Light Lunar Stone		•		•	•			•
K107 F K200 F K201 F K202 F K203 F K205 F K206 F K207 F K208 F K209 F K210 C K211 F K213 F K217 C K218 C	SL	Dark Lunar Stone		•		•	•			•
K200 F K201 F K202 F K203 F K205 F K206 F K207 F K208 F K209 F K210 C K211 F K213 F K217 C K218 C	FP	Raw Endgrain Oak		•		•	•			•
K201 F K202 F K203 F K205 F K206 F K207 F K208 F K209 F K210 F K211 F K213 F K217 F K218 F	FP	Elegance Endgrain Oak		•		•	•			•
K202 F K203 F K205 F K206 F K207 F K208 F K209 F K210 G K211 F K213 F K217 G K217 G K218 G	RS	Light Grey Concrete		•		•	•			•
K203 F K205 F K206 F K207 F K208 F K209 F K210 C K211 F K213 F K217 C K217 C K218 C	RS	Dark Grey Concrete			•			•	•	•
K205 F K206 F K207 F K208 F K209 F K210 C K211 F K213 F K217 C K217 C K218 C	RS	Rusty Steel			•			•	•	•
K206 F K207 F K208 F K209 F K210 K K211 F K213 F K217 K K217 K K218 K	PE	Anthracite Granite			•			•	•	•
K207 F K208 F K209 F K210 K K211 F K213 F K217 K K218 K	RS	Black Concrete			•			•	•	•
K208 F K209 F K210 K K211 F K213 F K217 K K218 K	PE	Porterhouse Walnut			•			•	•	•
K209 F K210 K K211 F K213 F K217 K K217 K K218 K	RS	Grey Galaxy			•			•	•	•
K210 K K211 F K213 F K217 K K217 K K218 K	RS	Calcareo			•			•	•	•
K210 K K211 F K213 F K217 K K217 K K218 K	RS	Crema Limestone			•			•	•	•
K211 F K213 F K217 (K217 (K218 (K218 (CR	Black Flint			•			•	•	•
K213 F K217 (K217 (K218 (K218 (PE	Black Porphyry			•			•	•	•
K217 (K217 (K218 (K218 (RS	Dark Tivoli			•			•	•	•
K217 (K218 (K218 (GG	White Andromeda			•			•	•	•
K218 (K218 (GM	White Andromeda	NEW	•		•	•			•
K218	GG	Black Andromeda			•			•	•	•
	GM	Black Andromeda	NEW	•		•	•			•
1.043 1	- IVI	Silk Flow	NEW	•		•	•			•
K352 7		Iron Flow	NEW			•	•			•
	PH									
	PH PH	Coast Evoke Oak	NEW	•		•	•			•
	PH PH FP	Fossil Evoke Oak	NEW	•		•	•			•
	PH PH FP FP	Cream Navona	NEW	·	•			•	•	•
	PH PH FP FP PH	Grey Atlantic Marble	NEW	·	•			•	•	•
	PH PH FP FP PH PH		NEW		•			•	•	•
	PH PH FP PH PH PH	Cloud Nebula	A 1573 A 4		•			•	•	•
K371 F	PH PH FP PH PH SM	Noir Deluxe	NEW					-		•
K372 (PH PH FP PH PH PH		NEW		•			•	•	-

Textures



Slate (SL) Deep slate texture that reflects the distinctive look and feel of weathered stone.

Fine Pore (FP) A understated delicate wood pore that refines the decor.

Pearl (PE) A subtle, burnished surface detail.

Used Effect (UE)



Super Matt (SU) Texture combining matt effect with smooth, high-grade optics for a resplendent appearance.



Glitter Gloss (GG) High gloss surface, enhanced with a fine amount of shiny real aluminium bits and sparkling glitter finish suitable for stone decors.



durability.







Rough Stone (RS) Soft riven slate type texture. Suitable for natural stone decors.





A burnished surface finish, that give an extra degree of patina to stone and metal decors. Elegant semi-matt finish with a smooth silky touch.



Crystal (CR) A sophisticated texture that offers a delicate surface shimmer.



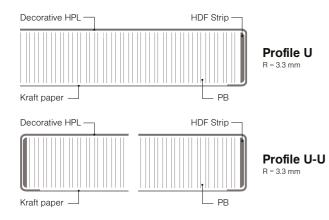
Palazzo Touch (PH) Inspired by vintage marble and soapstone textures, the dual gloss surface replicates natural cracks and indentations with a burnished, waxy touch.



Worktop profiles

Post-formed

Post-formed worktops are based on raw particleboard covered with a decorative HPL laminate and strengthened on the front with a special strip, making them ideal for counters in kitchens, offices and shops.

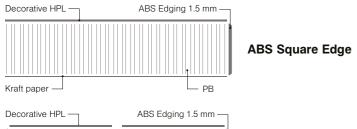


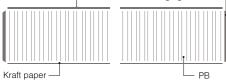




ABS Square Edge

This is the modern version of a worktop and features a straight edge and 1.5 mm ABS edging that gives a sturdy, square look. The simple, cleaner lines make these worktops perfect for any contemporary or minimalist kitchen design.







Breakfast Bar

Top:: K095 SU Light Terrazzo Marble

Above: **K105** FP Raw Endgrain Oak

Right: **K365** FP Coast Evoke Oak



We take care

Care for your health

The proven and certified antibacterial properties of our worktops promise more hygienic surfaces in the home, helping create a safer and healthier environment. These are worktops designed for your wellbeing.

Care for your worktop

Kronodesign[®] worktops are easy to maintain, simply use a damp cloth and a mild detergent or non-abrasive cleaner to keep the surface clean and hygienic.

Stubborn stains should be removed immediately (the use of abrasive cleaners should be avoided).

Whilst your worktop is resistant to high temperatures, you should always put hot objects on to heat resistant mats or trivets. Our gloss finish will enhance and complement the effect of the decor, however it is advisory to take extra care with gloss finish worktops as they are more prone to marking. Try to avoid sliding objects across the surface of the laminate. To prevent damaging the surface, always use a chopping board for preparing food. Full details for care and maintenance can be found in the Care Guide included with every worktop or discuss with your retailer.

Care for your environment

We only supply FSC[®] certified wood products. All of our timber inputs are either traceable to a forest that is managed sustainably, or recycled waste wood diverted from landfill. We monitor our use of water and energy constantly to identify opportunities to reduce usage and have invested heavily in processes that generate energy from woodbased carbon neutral fuel, significantly reducing carbon emissions. Our products are also lifecycle stretching, acting as a carbon sink that at some point in the future can be further recycled or burnt for fuel.

Sample swatches

We are happy to supply a sample of any of the Kronodesign[®] decors, please visit: **kronospan-express.com**





Above: K352 PH Iron Flow Right: K371 PH White Valley Granite





This brochure has antibacterial protection. For more information visit: www.addmaster.co.uk



Kronospan Limited

Chirk, Wrexham LL14 5NT Phone: 01691 773361 Email: sales@kronospan.co.uk Internet: kronospan-express.com



Get the Kronodesign® App NEW FEATURES Create stunning layouts with the newest feature of our mobile app. Use your own images and mix and match them with our new decors.

